St. Louis, Missouri

St. Louis is one of 115 counties in Missouri. It is part of the St. Louis, MO-IL Metropolitan Statistical Area. Its 2012 population of 1,000,438 ranked 1st in the state.

Per Capita Personal Income

In 2012, St. Louis had a per capita personal income (PCPI) of $54,524. This PCPI ranked 1st in the state and was 139 percent of the state average, $39,133, and 125 percent of the national average, $43,735. The 2012 PCPI reflected an increase of 4.0 percent from 2011. The 2011-2012 state change was 3.0 percent and the national change was 3.4 percent. In 2002, the PCPI of St. Louis was $42,379 and ranked 1st in the state. The 2002-2012 compound annual growth rate of PCPI was 2.6 percent. The compound annual growth rate for the state was 2.9 percent and for the nation was 3.2 percent.

Per Capita Personal Income, 2012

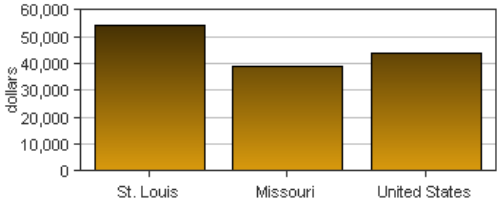

Per Capita Income as a Percent of the United States

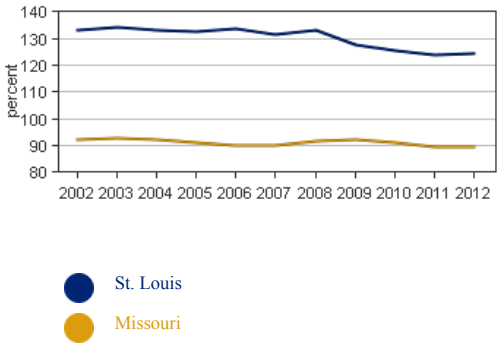

Total Personal Income

In 2012, St. Louis had a total personal income (TPI) of $54,548,335*. This TPI ranked 1st in the state and accounted for 23.1 percent of the state total. In 2002, the TPI of St. Louis was $42,987,061* and ranked 1st in the state.

**Total personal income estimates are in thousands of dollars, not adjusted for inflation.*

	2011-2012 percent change	2002-2012 CAGR
St. Louis	4.1 %	2.4 %
Missouri	3.2 %	3.5 %
U.S.	4.2 %	4.1 %

CAGR: compound annual growth rate

Components of Total Personal Income

Total personal income includes net earnings by place of residence; dividends, interest, and rent; and personal current transfer receipts received by the residents of St. Louis.

2011-2012 percent change

	St. Louis	Missouri	U.S.
Net earnings	4.1 %	2.8 %	4.3 %
Dividends, interest, and rent	5.0 %	5.3 %	5.5 %
Personal current transfer receipts	3.0 %	2.7 %	2.2 %

2002-2012 CAGR

	St. Louis	Missouri	U.S.
Net earnings	2.0 %	3.0 %	3.6 %
Dividends, interest, and rent	2.2 %	3.0 %	4.5 %
Personal current transfer receipts	5.4 %	6.0 %	6.3 %

CAGR: compound annual growth rate
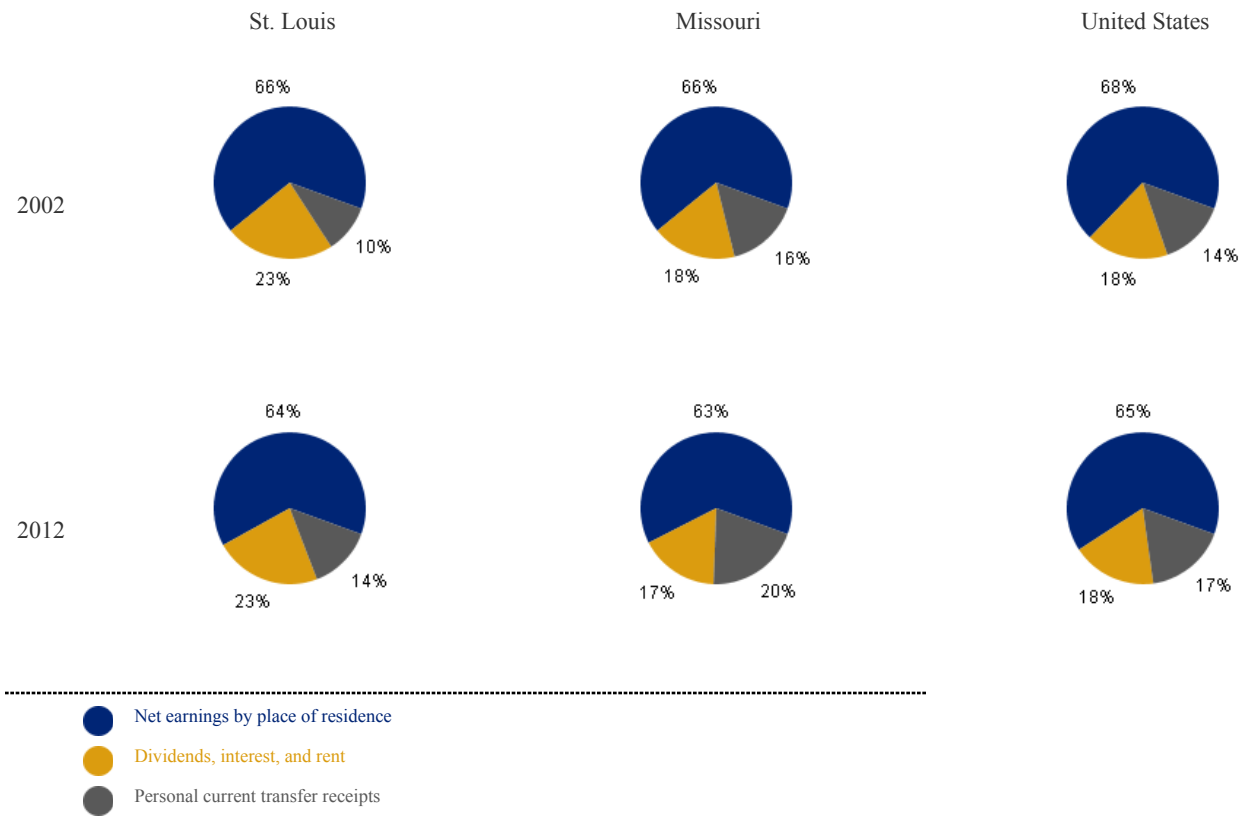
Percent Contribution to Total Personal Income