# Measuring the Economy During the COVID-19 Pandemic: The American Rescue Plan

Erich H. Strassner Advisory Committee Meeting May 14, 2021



# Snapshot: What We'll Cover



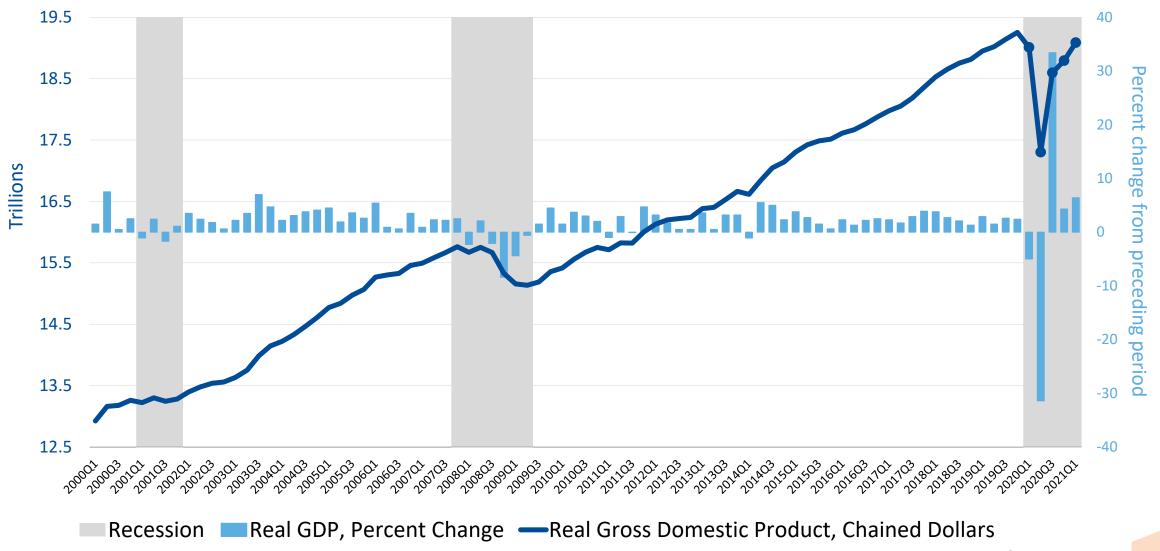
#### 1. A look at the data

Economic statistics through the first quarter of 2021

- 2. The impact of pandemic response programs on the accounts
  - o Government social benefit programs newly enacted as part of the American Rescue Plan
- 3. Update on innovations in measurement during the pandemic

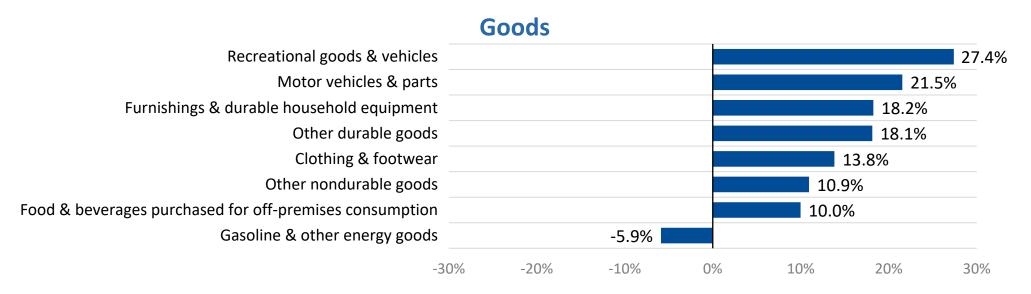
#### Real Gross Domestic Product

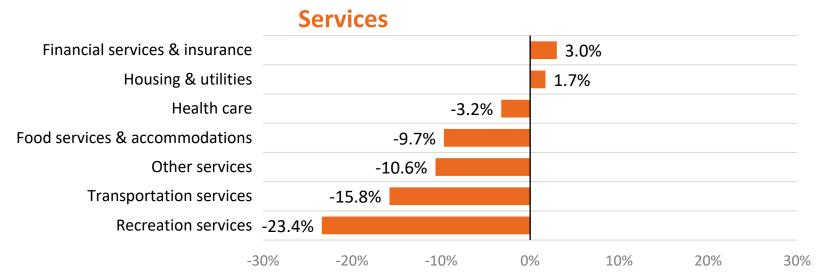




# Percent Change in PCE from January 2020 to March 2021



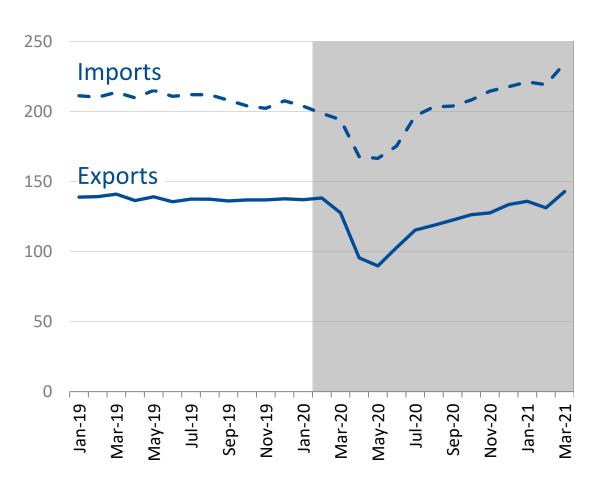




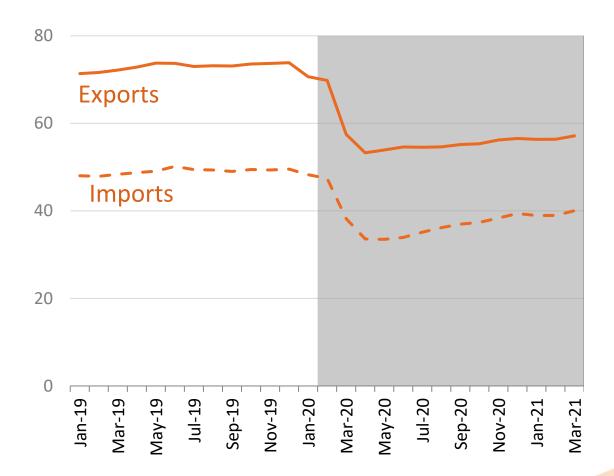
# International Trade (Billions of current dollars)



#### Goods

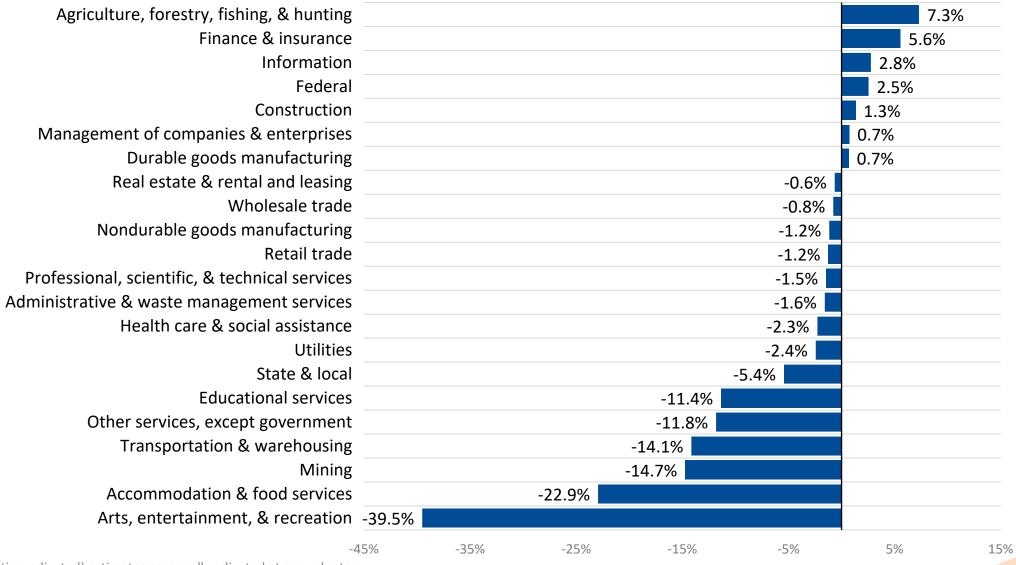


#### **Services**



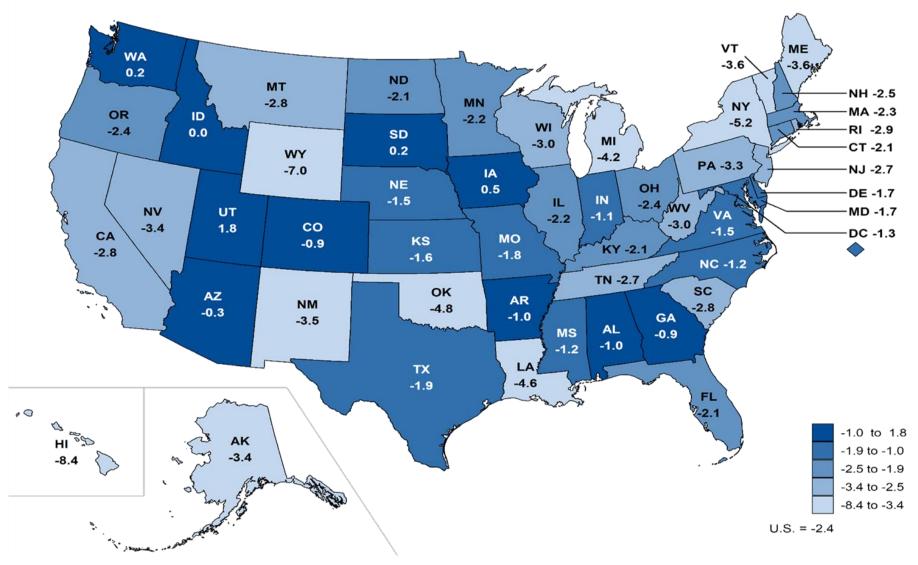
## Percent Change in Real GDP by Industry from 2019 Q4 – 2020 Q4





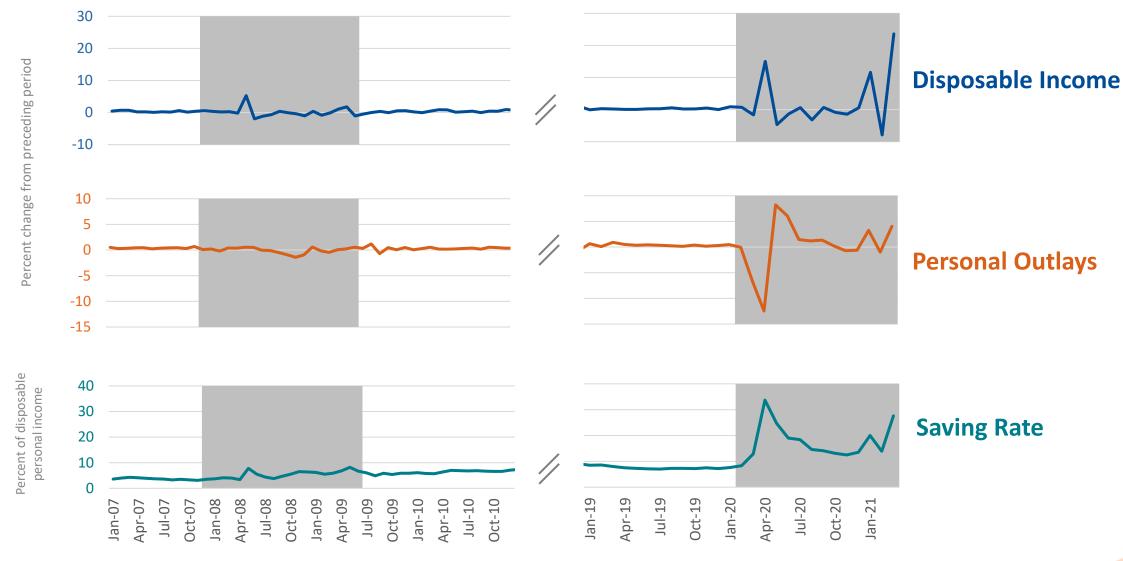
## Percent Change in Real GDP by State from 2019 Q4 – 2020 Q4





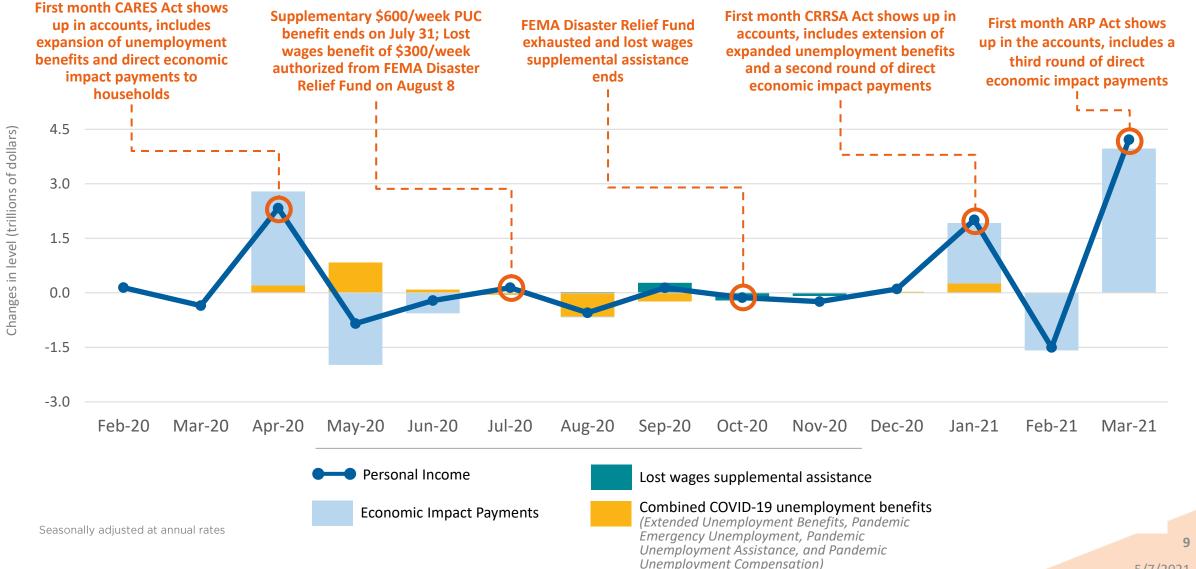
# Current Dollar DPI, Personal Outlays, and Saving – Comparison to Previous Recession





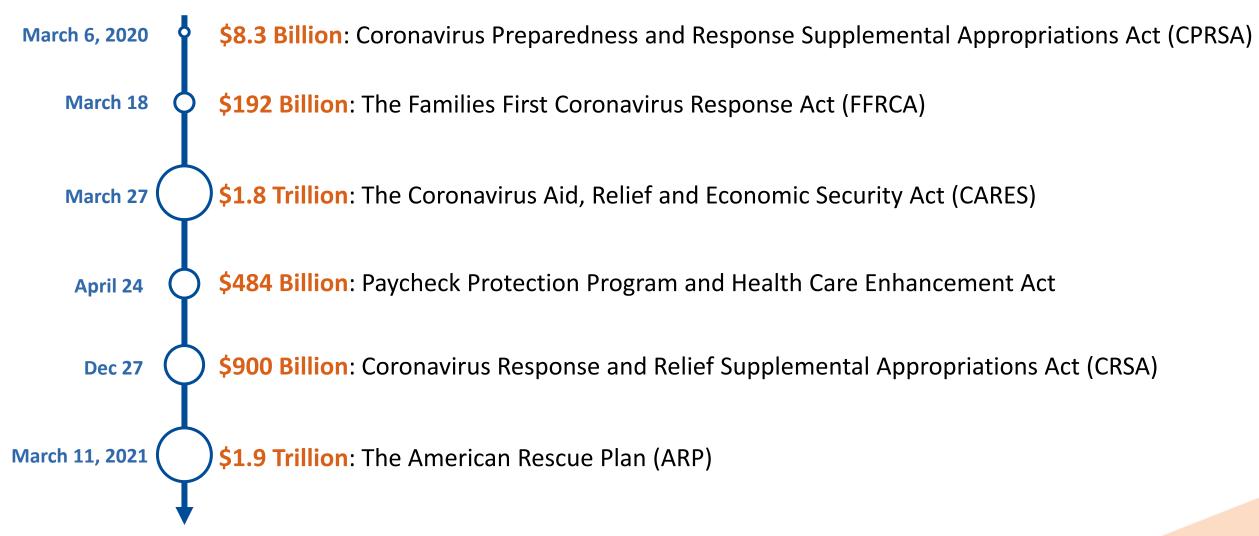
# Changes in Personal Income and Selected COVID-19 Legislative Impacts





## Pandemic Response: New Recovery Laws





#### Main provisions of the 2021 American Rescue Plan



# **Federal Government Purchases:**

Consumption & Investment

- Vaccine distribution
- Increased funding for COVID-19 R&D, testing, contact tracing, and medical supply manufacturing
- PPP administration fees

#### **Transfers to Businesses:**

**Subsidies** 

- Restaurant Revitalization Fund
- Paycheck Protection Program and other payroll support programs for targeted industries (e.g., airlines)
- Increased funding to Economic Injury Disaster Loan program
- Support for agriculture

#### **Transfers to People & Non-Profits:**

**Social Benefits** 

- Economic impact payments
- Increased and expanded unemployment benefits
- Expanded earned income tax credit, child tax credit, and dependent care credit
- Expanded SNAP and ACA benefits
- Increased funding to educational institutions

#### **Transfers to State and Local Governments:**

Grants to S&L

- Increased funding for general economic relief
- Funding for K-12 education

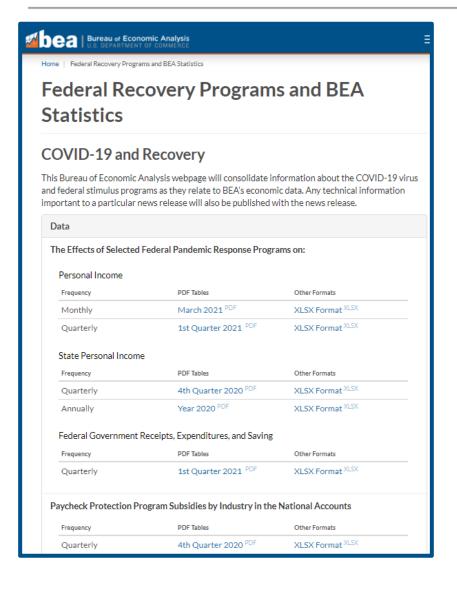
#### Measurement Innovations



- Ongoing communication with Census and BLS to understand quality and coverage of routine source data
- Program areas continue to use novel measurement techniques:
  - Identifying and vetting alternative data from public and private sources
  - Assessing trade association and other reports on business activity
- Forthcoming paper on the performance of the payment card estimates during the pandemic period
- Monitoring and evaluating government responses to ensure accurate treatment in the accounts

# Communications Strategy: bea.gov/recovery







#### **Payment Card Estimates**



BEA has been researching the use of card transaction data as an early barometer of spending in the United States. Since the emergence of COVID-19, dramatic and fast-moving changes to the U.S. economy have increased the public and policymakers' need for more frequent and timely economic data. In response, BEA is presenting these estimates using daily payment card data to measure the effects of the pandemic on spending, updated approximately every two weeks.

Note that these payment card transactions are not necessarily representative of total spending in an industry and the data have other limitations, described below. The

