

GDP AND BEYOND: NEXT PHASE

DISCUSSION BY ELLEN McGrattan

BEA Advisory Committee, May 2021



What is the BEA Strategic Plan?

- Measure income and consumption distributions
- Tie measures to current NIPA aggregates

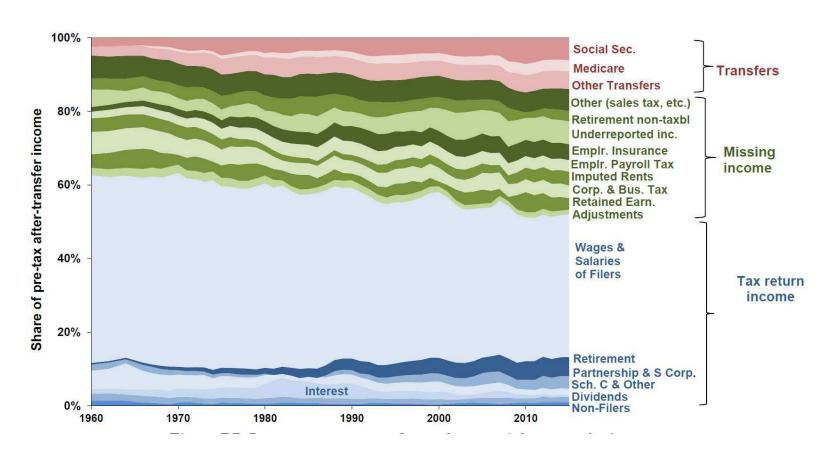


Significant Challenges

- BEA has no access to tax micro data
- Even if they had it, tax returns have
 - Only half of income
 - No consumption expenditures



Half of Income Untaxed



Source: Auten and Splinter (2020)



What does BEA Do?

- BEA relies heavily on household surveys
- But, surveys can be unreliable



What does BEA Do?

- BEA relies heavily on household surveys
- But, surveys can be unreliable
 - Consider the SCF as an example...



• Households asked to report specific lines on tax forms

• Example:

What was the business's total net income before taxes?

Sole proprietorship: IRS Form 1040, Sch. C, Line 31

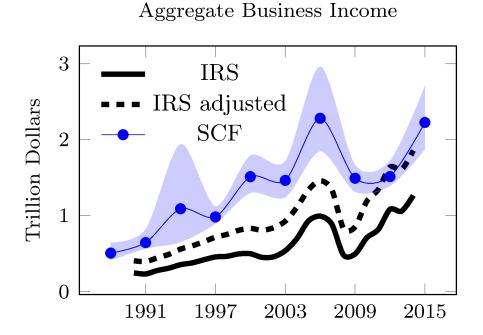
S corporation: IRS Form 1120S, Line 21

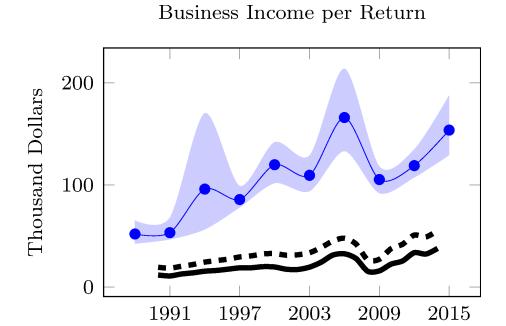
Partnership: IRS Form 1065, Line 22

C corporation: IRS Form 1120, Line 30



Results for All Businesses in SCF





Bottom line:

- SCF respondents overstate incomes on tax forms
- Even if IRS data adjusted for misreporting



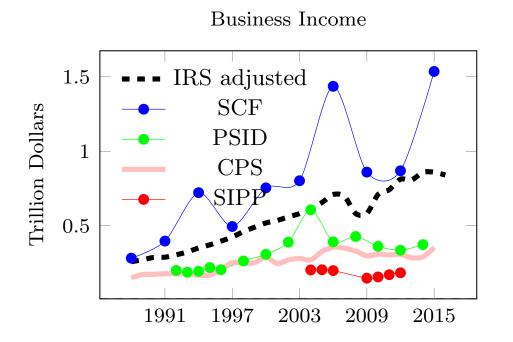
What about Other Surveys?

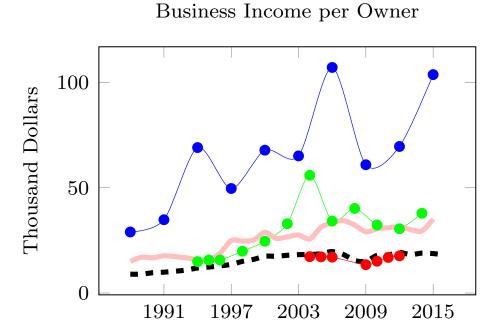
- Unlike SCF:
 - Incomes not connected to line items on tax forms
 - Legal form of business not distinguished
 - \Rightarrow Harder to verify accuracy

• Reconsider comparison for unincorporated businesses...



Unincorporated Businesses on Multiple Surveys





Bottom line:

- All surveys inconsistent with IRS data
- Estimates inconsistent across surveys

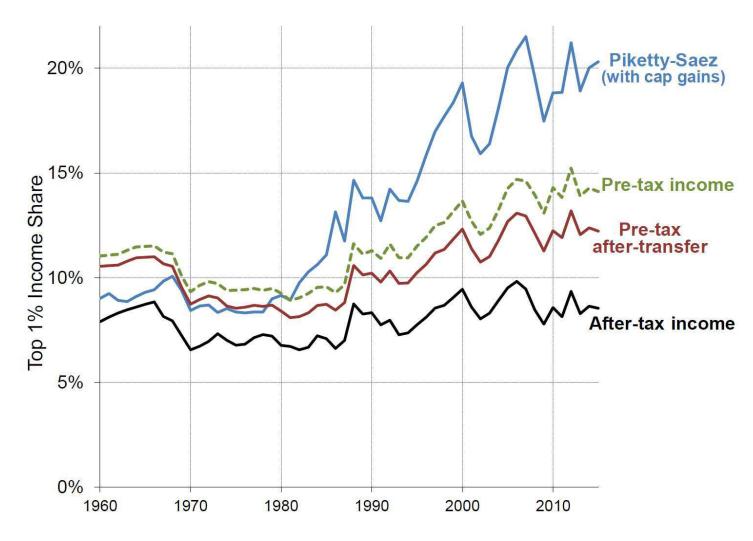


Recommended Short-Run Goals

- Use only publicly-available data
- Provide detailed documentation on imputations
- Write R codes allowing users to change assumptions
- Avoid cherry-picking opportunities



Avoid Cherry-Picking Opportunities



Source: Auten and Splinter (2020)



Recommended Long-run Goals

- Consider the uses of these data
- Are they inputs for studying:
 - Retirement financing needs?
 - Redistribution policy?
 - Social programs?



Measuring Economic Well-being

• Want estimates of lifetime consumption:

$$\sum_{s=0}^{\infty} \frac{c_{t+s}^{i}}{R_{t,t+s}^{i}} = \underbrace{W_{t}^{i}}_{\text{Financial}} + \underbrace{\sum_{s=0}^{\infty} \frac{w_{t+s}^{i} h_{t+s}^{i}}{R_{t,t+s}^{i}}}_{\text{Human}} + \underbrace{\sum_{s=0}^{\infty} \frac{(Tr - Tax)_{t+s}^{i}}{R_{t,t+s}^{i}}}_{\text{Entitlement}}$$

• Would be great if BEA/BLS made progress on this