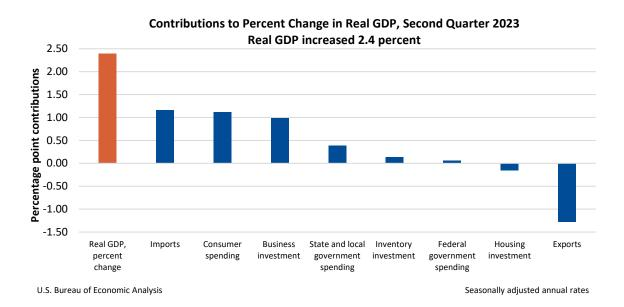


Gross Domestic Product, Second Quarter 2023 (Advance)

Real gross domestic product (GDP) increased at an annual rate of 2.4 percent in the second quarter of 2023, according to the "advance" estimate. In the first quarter, real GDP increased 2.0 percent. The increase in the second quarter primarily reflected increases in consumer spending and business investment that were partly offset by a decrease in exports. Imports, which are a subtraction in the calculation of GDP, decreased.



- The increase in consumer spending reflected increases in both services (led by housing and utilities; health care; financial services and insurance; and transportation services) and goods (led by recreational goods and vehicles as well as gasoline and other energy goods).
- The increase in business investment reflected increases in equipment, structures, and intellectual property products.
- The decrease in exports primarily reflected a decrease in goods (led by industrial supplies and materials; consumer goods, except food and automotive; and foods, feeds, and beverages) that was partly offset by an increase in services (led by travel).

Compared to the first quarter, the acceleration in GDP in the second quarter primarily reflected an upturn in private inventory investment and an acceleration in business investment. These movements were partly offset by a downturn in exports, and slowdowns in consumer spending, federal government spending, and state and local government spending. Imports turned down.

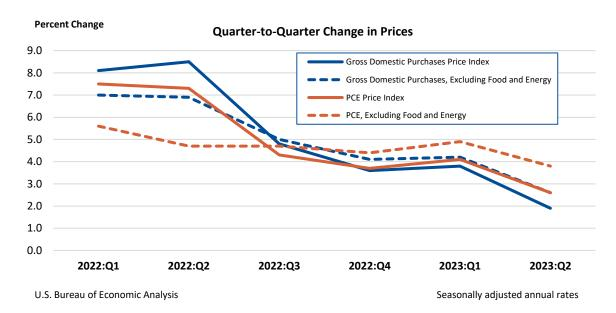
For further details, including source data, refer to the <u>Technical Note</u>.

BEA data—including GDP, personal income, the balance of payments, foreign direct investment, the input-output accounts, and regional economic data—are available at www.bea.gov. E-mail alerts are also available. The "second" estimate of GDP for the second quarter of 2023, along with a preliminary estimate of Corporate Profits, will be released on August 30, 2023.



Prices

Gross domestic purchases prices, the prices of goods and services purchased by U.S. residents, increased 1.9 percent in the second quarter after increasing 3.8 percent in the first quarter. Excluding food and energy, prices increased 2.6 percent after increasing 4.2 percent.

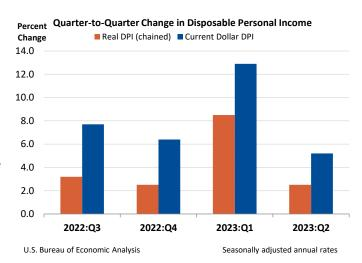


Personal consumption expenditure (PCE) prices increased 2.6 percent in the second quarter after increasing 4.1 percent in the first quarter. Excluding food and energy, the PCE "core" price index increased 3.8 percent after increasing 4.9 percent.

Personal income and saving

Real disposable personal income (DPI)—personal income adjusted for taxes and inflation—increased 2.5 percent in the second quarter after increasing 8.5 percent in the first quarter.

Current-dollar DPI increased 5.2 percent in the second quarter, following an increase of 12.9 percent in the first quarter. The increase in the second quarter primarily reflected increases in compensation, personal income receipts on assets, rental income of persons, and personal current transfer receipts.



Personal saving as a percentage of DPI was 4.4 percent in the second quarter, compared with 4.3 percent in the first quarter.