





RELEASED AT 10 A.M. EST, TUESDAY, FEBRUARY 16, 2016

Technical: Paul Kern: (202) 606-9596 BEA 16-07

Media: Jeannine Aversa: 606-2649

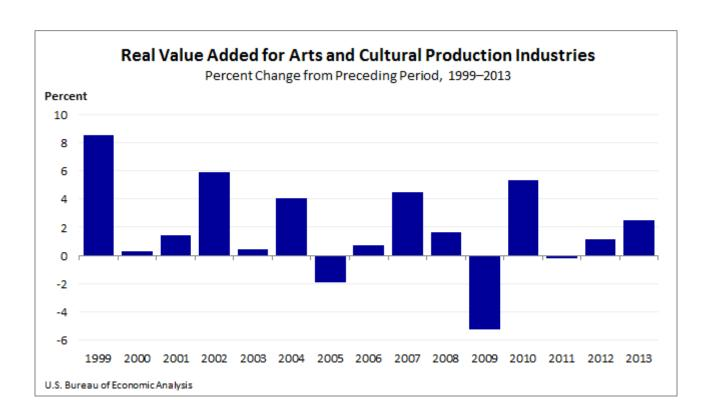
E-mail inquiries: artsandculture@bea.gov

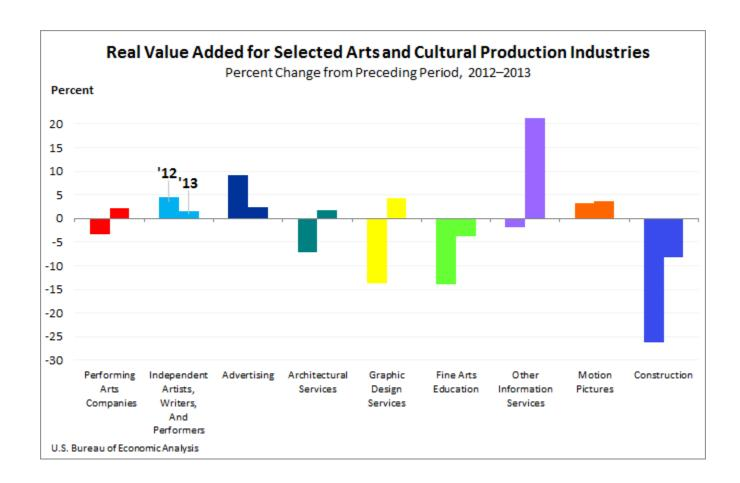
ARTS AND CULTURE GROWS AT FASTER PACE IN 2013 BEA RELEASES FOR THE FIRST TIME INFLATION-ADJUSTED STATISTICS

Arts and cultural economic activity – adjusted for inflation – grew 2.5 percent in 2013, according to estimates of the industries' real value added by the Bureau of Economic Analysis (BEA). That compares with a 1.1 percent increase in 2012.

Information services and design services were the leading contributors to the growth in 2013. Overall, 26 of 36 – arts and culture related industries – contributed to the increase. This is the first time that BEA has released inflation-adjusted statistics that track the changing economic impact of arts and culture.

Core arts and cultural industries, such as performing arts, museums and design services, grew 3.3 percent. Real value added for supporting industries, including art support services and information services, increased 2.5 percent.





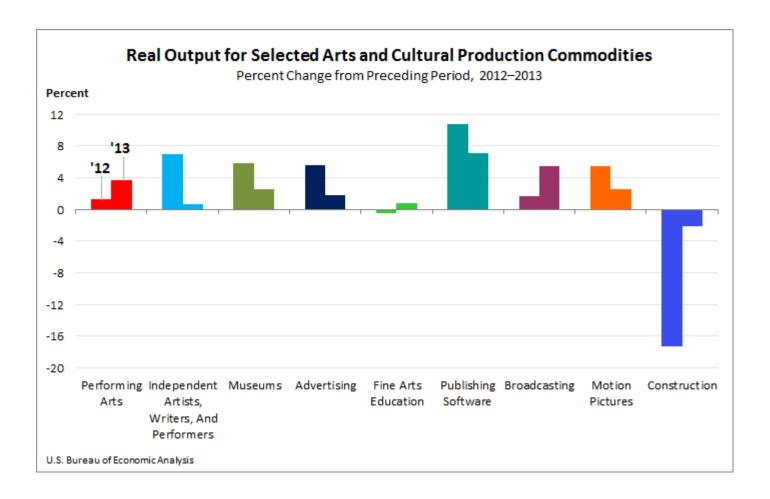
Other highlights

- Other information services, which includes Internet publishing, Internet broadcasting and Web search portals, was the leading contributor to the growth in real value added in 2013. Other information services increased 21.2 percent, after decreasing 2.0 percent in 2012.
- Construction activity related to arts and culture fell 8.1 percent, following a decline of 26.2 percent.
- Both graphic design and architectural services rebounded, increasing 4.3 percent and 1.7 percent respectively, after decreasing 13.8 percent and 7.1 percent.
- Performing arts companies also rebounded, increasing 2.2 percent, after decreasing 3.3 percent.

Gross output

In addition to real value added statistics, BEA's Arts and Cultural Production Satellite Account also includes a measure of real gross output. Under that measure, total inflation-adjusted spending on all arts and cultural commodities reached \$1.1 trillion in 2013. That figure was up 2.7 percent from the year before.

Gross output serves as a proxy for total sales and is not adjusted to exclude expenses incurred in the production process. For example, gross output for the opera reflects all ticket receipts without subtracting the expenses incurred in the production of the opera such as advertising, rent and costume rentals.

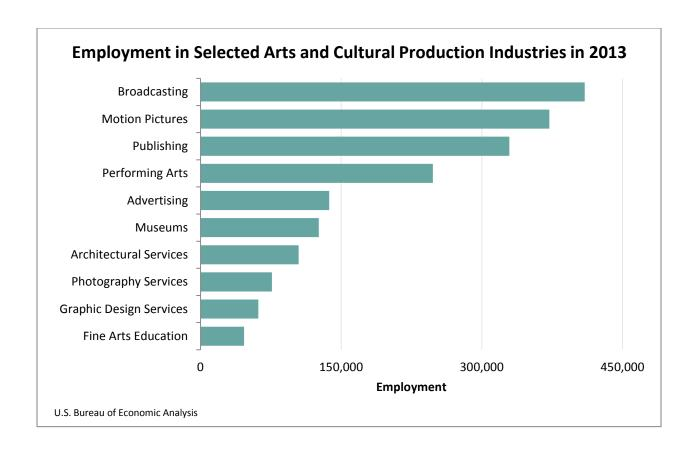


Other highlights

- Real gross output growth slowed slightly in 2013. It rose 2.7 percent, after increasing 2.8 percent in 2012. Advertising services was the leading contributor to that deceleration, increasing 1.7 percent, after growing 5.6 percent.
- The category of independent artists, writers and performers was the second-leading contributor to the deceleration in real gross output in 2013. That category increased 0.6 percent, after a 6.9 percent rise.
- Performing arts output grew at a faster pace in 2013, increasing 3.7 percent, up from 1.2 percent. This faster growth was widespread, including gains in music, opera and theater.

Employment

Employment for all arts and cultural industries totaled 4.74 million in 2013. Art support services, including rental and leasing, totaled 1.19 million jobs, the most in all arts and cultural industries. Information services, including publishing, motion pictures and broadcasting, accounted for 1.17 million jobs and retailers related to arts and culture totaled 731,200 jobs. Employment for design services was 471,100 – about half of which is accounted for by advertising and architectural services.



Definitions

ACPSA output. ACPSA output consists of all domestically produced goods and services purchased (for example, movie tickets or design services).

ACPSA employment. ACPSA employment consists of all jobs where the workers are engaged in the production of ACPSA output (for example, dancers or architects).

ACPSA value added. ACPSA value added consists of ACPSA output minus ACPSA intermediate consumption (for example, costumes rented by a performing arts company or printing of the program for the show).

BEA's Arts and Cultural Production Satellite Account (ACPSA) is supported by funding from the National Endowment for the Arts (NEA).

This release of the ACPSA incorporates estimates from the annual revision of BEA's Industry Economic Accounts. Before this year, BEA released arts and cultural production statistics in current dollars only (i.e. without inflation adjustment).

Defining 'Culture' in the context of Input-Output Tables for the Arts and Cultural Production Satellite Account

Culture can be defined in a variety of ways to include: language, traditions, beliefs and values. For this account, arts and cultural production is defined narrowly to include creative artistic activity; the goods and services produced by it; the goods and services produced in the support of it; and the construction of buildings in which it is taking place.

The Input-Output table is a valuable tool to identify and estimate the value of the 'creative chain.' This chain captures the economic value of the creation of a cultural product (composing a symphony) from its production (the performance being recorded in a studio), distribution (by various modes), and final consumption (by the listener).³

¹ For more information, see Thomas F. Howells and Edward T. Morgan, "Industry Economic Accounts: Initial Statistics for the Second Quarter of 2014, Revised Statistics for 1997–2013." *Survey of Current Business* (December 2014).

² Http://www.bea.gov/newsreleases/general/acpsa/acpsa0115.pdf

³ For more information, see Paul V. Kern, David B. Wasshausen, and Steven L. Zemanek, "U.S. Arts and Cultural Production Satellite Account, 1998-2012." Survey of Current Business (January 2015).

Table 1. Real Value Added by ACPSA Industry: Percent Change from Preceding Period

Industry	2009	2010	2011	2012	2013
Total	-5.2	5.3	-0.2	1.1	2.5
Core Arts and Cultural Production	-8.7	3.5	2.7	0.7	3.3
Performing Arts	-2.4	5.2	0.9	2.1	4.8
Performing Arts Companies	4.6	32.8	0.1	-3.3	2.2
Promoters of performing arts and similar events	-19.1	-23.6	2.8	11.4	20.6
Agents/Managers For Artists	-2.2	-9.6	16.0	-3.2	2.6
Independent Artists, Writers, And Performers	2.0	0.3	-0.6	4.5	1.5
Museums	6.3	-17.5	-0.6	12.4	3.0
Design services	-13.6	4.4	4.2	-0.2	3.0
Advertising	-5.5	6.9	3.7	9.2	2.3
Architectural Services	-16.3	-3.8	3.4	-7.1	1.7
Landscape Architectural Services	-15.8	-1.9	-1.5	-7.5	7.5
Interior Design Services	-26.9	12.6	6.0	-12.4	3.4
Industrial Design Services	-18.7	19.4	21.6	-14.7	0.1
Graphic Design Services	-21.9	19.0	4.7	-13.8	4.3
Computer Systems Design	0.8	10.9	11.8	17.7	4.8
Photography and Photofinishing Services	-11.1	-7.1	1.2	6.6	4.9
All Other Design Services	-21.1	6.4	14.4	-5.5	2.2
Fine Arts Education	-8.1	7.6	-1.5	-13.9	-3.7
Education Services	2.4	-3.3	2.2	1.4	-2.7
Supporting Arts and Cultural Production	-4.5	6.4	-0.8	1.3	2.5
Art support services	-2.3	-2.8	-2.0	-0.9	0.5
Rental and Leasing	-10.1	-20.2	-15.0	9.4	-2.1
Grant-Making And Giving Services	14.8	-3.8	-2.5	0.5	4.5
Unions	2.8	-4.7	4.6	5.4	6.0
Government	-1.8	-1.5	-1.4	-1.5	0.5
Other Support Services	-8.0	8.9	4.3	6.6	4.8
Information services	-3.0	9.0	-0.1	2.9	3.5
Publishing	-9.5	4.5	1.4	2.0	1.9
Motion Pictures	7.0	19.5	-1.4	3.2	3.6
Sound Recording	20.8	10.9	-3.0	16.4	-2.8
Broadcasting	-6.3	3.7	-1.4	3.0	1.3
Other Information Services	-7.9	11.1	8.0	-2.0	21.2
Manufacturing	-13.1	2.4	-3.3	2.1	-7.3
Jewelry and Silverware Manufacturing	0.1	0.6	-20.6	30.2	-23.5
Printed Goods Manufacturing	-14.5	-0.7	1.8	-2.2	-2.3
Musical Instruments Manufacturing	-0.7	27.0	-3.7	-19.0	1.3
Custom Architectural Woodwork and Metalwork Manufacturing	-26.6	2.3	-2.8	-2.9	-0.1
Camera and Motion Picture Equipment Manufacturing	-19.7	17.9	36.0	-18.6	-7.2
Other Goods Manufacturing	-13.1	7.6	-1.1	-5.2	2.0
Construction	-14.8	45.4	-20.4	-26.2	-8.1
Wholesale and Transportation Industries	-20.9	8.5	4.6	3.4	5.1
Retail Industries	-2.5	0.3	1.4	1.1	4.5
All Other Industries ¹	-1.3	-7.8	-1.3	-0.1	-1.1

^{1.} Consists of the industries with secondary production that is designated as artistic and cultural production

Table 2. Nominal Value Added by Arts and Cultural Production Industry

[Millions of dollars]

Industry	2009	2010	2011	2012	2013
Total	617,487	655,874	660,960	677,976	704,196
Core Arts and Cultural Production	115,844	120,457	124,502	127,084	132,484
Performing Arts	39,618	41,791	42,404	44,200	46,692
Performing Arts Companies	12,540	16,375	16,630	16,294	16,687
Promoters of performing arts and similar events	7,823	6,025	6,080	6,960	8,466
Agents/Managers For Artists	1,932	1,776	2,009	2,053	2,183
Independent Artists, Writers, And Performers	17,323	17,615	17,685	18,893	19,356
Museums	4,929	4,036	4,051	4,631	4,836
Design services	64,184	67,220	70,303	70,595	73,277
Advertising	23,221	24,634	25,754	28,438	29,336
Architectural Services	15,047	14,216	14,645	13,639	13,978
Landscape Architectural Services	2,668	2,560	2,494	2,304	2,498
Interior Design Services	6,048	7,030	7,367	6,422	6,670
Industrial Design Services	1,109	1,419	1,707	1,450	1,459
Graphic Design Services	6,006	7,352	7,634	6,558	6,874
Computer Systems Design	1,965	2,153	2,414	2,836	2,992
Photography and Photofinishing Services	7,655	7,294	7,652	8,346	8,852
All Other Design Services	464	561	637	601	619
Fine Arts Education	2,735	3,080	3,227	2,937	2,941
Education Services	4,378	4,331	4,516	4,721	4,738
Supporting Arts and Cultural Production	478,249	513,504	514,311	528,318	548,986
Art support services	98,870	99,486	99,989	100,940	103,597
Rental and Leasing	6,759	5,377	4,640	5,231	5,163
Grant-Making And Giving Services	513	508	510	528	584
Unions	1,067	1,044	1,128	1,211	1,312
Government	90,160	92,158	93,294	93,522	96,063
Other Support Services	371	398	417	448	475
Information services	288,157	315,368	316,419	327,772	342,149
Publishing	72,374	74,685	76,053	77,921	80,369
Motion Pictures	77,011	92,997	92,134	96,270	100,119
Sound Recording	13,047	13,602	12,732	14,240	13,845
Broadcasting	103,444	109,489	109,172	113,764	117,447
Other Information Services	22,280	24,594	26,328	25,576	30,369
Manufacturing	16,892	16,917	16,280	17,463	16,769
Jewelry and Silverware Manufacturing	3,277	3,298	2,836	4,534	3,899
Printed Goods Manufacturing	8,725	8,462	8,248	8,017	7,859
Musical Instruments Manufacturing	772	968	945	787	815
Custom Architectural Woodwork and Metalwork	2,010	1,923	1,937	1,953	1,965
Camera and Motion Picture Equipment Manufac	276	314	422	352	335
Other Goods Manufacturing	1,832	1,952	1,893	1,821	1,895
Construction	11,519	16,141	12,984	9,978	9,439
Wholesale and Transportation Industries	22,529	24,884	26,535	28,364	30,463
Retail Industries	40,281	40,709	42,105	43,801	46,568
All Other Industries ¹	23,394	21,913	22,147	22,574	22,726

^{1.} Consists of the industris with secondary production that is designated as artistic and cultural.

Table 3. Real Gross Output by ACPSA Commodity: Percent Change from Preceding Period

Commondition	·	ı			
Commodity	2009	2010	2011	2012	2013
Total	-6.8	2.5	1.5	2.8	2.7
Core Arts and Cultural Production	-7.0	1.7		3.3	
Performing Arts	0.3	17.8	2.5	1.2	3.7
Performing Arts - Music Groups	0.1	18.3	2.4	1.4	3.8
Performing Arts - Dance	0.1	18.2	2.5	1.4	3.8
Performing Arts - Opera	0.1	18.2	2.4	1.5	3.8
Performing Arts - Symphonies	0.1 0.1	18.3 18.2	2.4 2.4	1.4 1.4	3.8 3.8
Performing Arts - Theater Performing Arts - Other	1.9	14.8	3.5	-0.1	2.9
Independent Artists, Writers, And Performers	-3.0	0.4	1.0	6.9	0.6
Museums	-0.3	-6.6	-1.0	5.8	2.5
Museums - Art	-0.4	-7.7		7.7	2.9
Museums - Botanical And Zoological	-0.4	-7.7	-0.5	7.7	3.0
Museums - Childern's	-0.4	-7.5	-0.7	7.6	
Museums - Historical Sites	-0.4	-7.7	-0.6	7.7	2.9
Museums - History	-0.4	-7.7	-0.4	7.5	3.1
Museums - Natural	-0.4	-7.8	-0.5	7.7	3.0
Museums - Nature Parks	0.1	-3.0	-2.4	0.3	1.2
Museums - Science	-0.4	-7.8	-0.5	7.7	3.0
Museums - Other	-0.3	-7.7	-0.3	7.3	2.8
Design services	-10.0	0.1	3.5	4.6	2.0
Advertising	-8.2	1.4	3.2	5.6	1.7
Architectural Services, Historic Restoration	-19.6	-9.8	3.9	-0.5	1.3
Landscape Architectural Services	-16.6	-4.5	0.4	-3.2	5.3
All Other Architectural Services	-19.6	-9.7	4.0	-0.5	1.3
Interior Design Services	-18.5	-4.2	7.6	5.6	3.2
Industrial Design Services	-6.2	-1.2	19.8	3.5	-1.0
Graphic Design Services	-12.6	3.4	4.6	0.1	3.4
Fashion Design Services	-9.2	-10.6		10.8	0.9
Computer Systems Design	-1.9	11.7	8.9	10.5	4.0
Photography And Photofinishing Services	-7.7	-1.0	0.7	1.5	2.8
All Other Design Services	-9.3	-11.0		10.9	1.4
Fine Arts Education	-8.3	5.2	0.4	-0.4	0.8
Education Services	-4.4 -2.9	-3.1 12.2	-2.9	-1.9 4.1	-1.0
Entertainment Originals Supporting Arts and Cultural Production	-2.9 - 6.5	3.4	0.6 1.3	4.1 2.2	2.5 4.0
Art support services	-0.3	-10.1	-2.5	0.1	1.6
Rental And Leasing	-14.5	-5.5	-10.6	-7.0	-3.0
Agents/Managers For Artists	-6.1	-3.2	7.0	0.1	1.4
Promoters Of Performing Arts	1.6	-29.2	2.0	6.5	5.8
Grant-Making And Giving Services	4.7	-5.8	1.5	2.0	4.5
Unions	4.4	-1.6		3.3	6.2
Government	7.4	-1.8	-3.0	-0.4	0.8
Other Support Services	-14.3	8.1	2.3	1.4	2.9
Books publishing	-5.9	-0.3		-3.2	-2.5
Books Publishing - Education (K-12)	-5.4	-0.6	-0.5	-8.8	-4.0
Books Publishing - Higher Education	-10.4	-1.5	-3.6	-7.2	-7.1
Books Publishing - General Reference	-3.5	3.9	10.6	-15.8	-2.8
Books Publishing - Professional, Technical	-11.1	-7.1	-2.8	2.1	-2.6
Books Publishing - Adult Trade	-4.5	1.6	1.3	-2.2	-1.7
Books Publishing - Children	-2.6	1.5	2.8	-1.2	-1.2
Other publishing	-5.6	0.9	6.7	5.9	3.6
Publishing - Cards, Calendars, And Other	-3.1	1.7	0.0	0.0	2.8
Publishing - Newspapers And Periodicals	-16.4	-4.0		0.8	-2.5
Publishing - Software	2.7	4.2	14.1	10.7	
Information services	-4.7	5.8		3.3	5.5
Broadcasting	-3.2	7.8		1.6	
Sound Recording	-1.2	3.2	6.9	10.1	6.4
Motion Pictures	-0.1	0.7		5.4	
Audio/Visual Production	-8.5	6.4		0.7	4.4
Other Information Services	-3.8	3.4	10.5	10.3	9.1
Manufactured goods	-16.9	2.0		4.0	
Jewelry And Silverware	-15.1	2.5	-2.3	5.0	
Printed Goods Musical Instruments	-11.1	1.6		-0.3	
Custom Architectural Woodwork And Metalwork	-12.5	3.3	5.3	0.0	
Camera And Motion Picture Equipment	-24.8	-4.5	5.7	-1.4	-0.5
Other Goods	-16.7	11.5		-7.0	
Construction	-22.1	-1.0	5.6	4.5 17.2	
Constituction	-0.7	27.8	-21.6	-17.3	-2.1

Table 4. Nominal Gross Output by Arts and Cultural Production Industry

[Millions of dollars]

Industry	2009	2010	2011	2012	2013
Total	998,252	1,047,227	1,077,141	1,125,431	1,172,890
Core Arts and Cultural Production	200,969	201,319	209,611	221,983	230,304
Performing Arts	73,640	73,925	76,263	80,769	84,228
Performing Arts Companies	21,574	25,965	27,145	27,198	27,540
Promoters of performing arts and similar events	20,697	16,180	16,566	18,295	20,724
Agents/Managers For Artists	3,363	3,325	3,553	3,674	3,821
Independent Artists, Writers, And Performers	28,006	28,456	28,999	31,602	32,143
Museums	10,997	9,941	9,972	11,014	11,509
Design services	104,729	105,247	110,627	116,876	120,775
Advertising	37,896	40,620	42,731	47,115	48,231
Architectural Services	24,446	21,669	22,552	22,545	23,076
Landscape Architectural Services	4,625	4,319	4,274	4,093	4,447
Interior Design Services	10,020	9,902	10,665	11,370	11,855
Industrial Design Services	1,765	1,834	2,211	2,299	2,292
Graphic Design Services	9,312	9,830	10,242	10,284	10,729
Computer Systems Design	2,780	3,132	3,458	3,952	4,187
Photography and Photofinishing Services	13,191	13,259	13,723	14,350	15,077
All Other Design Services	695	681	771	867	882
Fine Arts Education	4,588	4,989	5,223	5,392	5,578
Education Services	7,016	7,217	7,526	7,931	8,214
Supporting Arts and Cultural Production	755,532	806,078	826,564	861,753	900,770
Art support services	142,721	143,924	144,144	145,650	148,925
Rental and Leasing	10,210	9,781	9,247	9,023	8,785
Grant-Making And Giving Services	832	806	841	877	953
Unions	1,434	1,454	1,558	1,635	1,750
Government	129,531	131,100	131,671	133,254	136,533
Other Support Services	713	782	827	860	903
Information services	459,741	492,349	511,729	539,268	566,268
Publishing	117,685	118,720	121,355	121,817	122,911
Motion Pictures	105,162	115,937	117,988	122,839	129,158
Sound Recording	19,688	19,000	18,563	19,748	21,124
Broadcasting	177,914	195,759	204,260	216,830	228,103
Other Information Services	39,291	42,934	49,563	58,034	64,971
Manufacturing	36,540	37,580	37,636	41,257	41,438
Jewelry and Silverware Manufacturing	6,854	8,159	7,629	11,828	12,334
Printed Goods Manufacturing	18,612	18,210	18,165	17,559	16,898
Musical Instruments Manufacturing	1,588	1,717	1,798	1,845	1,915
Custom Architectural Woodwork and Metalwork	5,211	4,951	5,260	5,472	5,551
Camera and Motion Picture Equipment Manufac	458	520	639	622	613
Other Goods Manufacturing	3,816	4,022	4,146	3,931	4,129
Construction	23,939	29,856	23,954	19,977	20,355
Wholesale and Transportation Industries	34,115	40,164	44,522	47,430	51,028
Retail Industries	58,477	62,204	64,579	68,172	72,756
All Other Industries ¹	41,750	39,830	40,967	41,694	41,816

^{1.} Consists of the industries with secondary production that is designated as artistic and cultural.

Table 5. Real Gross Output by Arts and Cultural Production Commodity

[Millions of chained (2009) dollars]

Core Arts and Cultural Production	Commodity	2009	2010	2011	2012	2013
Performing Arts - Music Groups	Total	1,004,078	1,029,404	1,044,428	1,073,167	1,102,554
Performing Arts - Dance 707 836 857 869 902 Performing Arts - Opera 2,868 3,301 8,472 3,523 3,657 Performing Arts - Opera 2,868 3,301 3,472 3,523 3,657 Performing Arts - Opera 1,3742 16,248 2,405 2,439 Performing Arts - Opera 1,3742 16,248 2,405 2,439 Performing Arts - Theoter 3,434 4,668 4,208 4,204 4,327 Performing Arts - Other 3,434 4,668 4,208 4,204 4,327 Independent Artists, Writers, And Performers 1,666 15,566 15,602 15,603 15,002 16,300 16,301 16			-			•
Performing Arts - Dance	<u> </u>	-		,		
Performing Arts - Symphonies 1,386 2,349 2,405 2,439 2,539 2,675 2,439 17,519 Performing Arts - Other 3,543 4,066 4,208 4,204 4,327 1,675 1,		-	•	-		
Performing Arts - Driber 13,742 16,248 16,636 16,877 175,191 1	Performing Arts - Opera	2,868	3,391	3,472	3,523	3,657
Performing Arts - Other 3,543 4,066 4,208 4,204 4,327 Independent Artists, Writers, And Performers 23,863 22,948 24,185 25,862 26,018 Museums - Art 1,004 1,003 1,177 1,289 1,327 Museums - Art 1,004 1,003 1,017 1,289 1,327 Museums - Botanical And Zoological 2,006 1,851 1,841 1,982 2,041 Museums - Childern's 456 422 409 451 465 Museums - Historical Sites 4,223 3,897 3,875 4,172 4,295 Museums - History 261 241 240 258 266 Museums - Nature Parks 3,912 3,794 3,703 3,714 3,758 Museums - Nature Parks 3,912 3,794 3,703 3,714 3,758 Museums - Solence 2,087 1,925 1,915 2,062 2,123 3,885 2,006 2,123 3,885 2,006 2,123 3,885 3,885 2,006 2,123 3,885	Performing Arts - Symphonies	1,986	2,349	2,405	2,439	2,532
Independent Artists, Writers, And Performers 23,863 23,948 24,185 25,862 16,717 Museums	•			,		
Museums	•			,		
Museums - Art 1,304 1,203 1,197 1,289 1,327 Museums - Childern's 456 422 419 451 465 Museums - Historical Sites 4,223 3,897 3,875 4,172 4,298 Museums - History 261 241 240 258 266 Museums - Nature Parks 3,912 3,794 3,703 3,714 3,788 Museums - Science 2,087 1,925 1,915 2,062 2,123 Museums - Science 2,087 3,923 3,703 3,714 3,788 Museums - Science 2,087 1,925 1,915 2,062 2,123 Museums - Science 2,087 3,925 3,013 3,00 322 2,333 Museums - Science 2,087 3,680 3,893 3,872 3,872 3,874 3,893 3,872 3,872 3,874 3,893 3,872 3,872 3,872 3,872 3,872 3,872 3,872 3,872 3,872	· · · · · · · · · · · · · · · · · · ·	-				
Museums - Rotanical And Zoological 2,006 1,851 1,841 1,982 2,041 Museums - Historical Sites 4,253 3,897 3,875 4,172 4,255 Museums - History 261 241 240 258 266 Museums - Nature Parks 3,912 3,794 3,703 3,714 3,758 Museums - Science 2,087 1,925 1,915 2,062 2,123 Museums - Science 2,080 3,191 3,00 322 232 Museums - Science 2,080 3,11 3,00 322 231 Museums - Science 2,080 3,11 3,00 322 232 Advertising 662 1,00 5,81 5,849 5,849 3,11 <t< td=""><td></td><td></td><td></td><td>,</td><td></td><td></td></t<>				,		
Museums - Childern's 456 422 419 451 455 Museums - Historoy 261 241 240 258 266 Museums - Natural 2,087 1,925 1,915 2,062 2,123 Museums - Nature Parks 3,912 3,794 3,703 3,714 3,758 Museums - Cother 2,087 3,912 3,794 3,703 3,714 3,758 Museums - Cother 326 301 300 302 2,23 33 Design services 278,404 278,625 288,362 301,681 307,566 Advertising 206,866 209,522 216,205 228,270 232,252 Architectural Services 6,124 5,849 5,874 5,688 5,991 All Other Architectural Services 10,949 10,487 11,285 11,211 12,299 Industrial Design Services 10,949 10,487 11,285 12,218 2,258 2,235 Graphic Design Services 1,843 1,842<					· ·	
Museums - History 261 241 240 258 266 Museums - Naturel 2,087 1,925 1,915 2,062 2,123 Museums - Science 2,087 3,912 3,794 3,703 3,714 3,788 Museums - Other 326 301 300 302 2,331 Design services 278,404 278,625 288,362 301,681 307,566 Adventising 206,686 209,523 216,005 228,270 232,252 Architectural Services, Historic Restoration 1,891 1,706 1,773 1,764 1,782 Jall Other Architectural Services 6,124 5,849 5,874 5,688 5,991 Jall Other Design Services 10,949 10,487 11,285 1,1921 12,299 Industrial Design Services 9,131 9,444 9,874 9,884 10,222 Fashon Design Services 9,131 9,444 9,874 9,884 10,222 Computer Systems Design 3,691 4,122	<u> </u>			,		
Museums - Natural 2,087 1,925 1,915 2,062 2,123 Museums - Science 2,087 1,925 1,915 2,062 2,123 Museums - Science 2,087 1,925 1,915 2,062 2,123 Museums - Science 278,404 278,625 288,362 301,681 307,566 Advertising 206,886 209,522 216,205 228,270 223,225 Architectural Services, Historic Restoration 1,881 1,709 1,773 1,764 1,787 Landscape Architectural Services 6,124 5,849 5,874 5,888 5,974 All Other Architectural Services 10,499 10,487 11,285 11,211 21,318 21,252 Industrial Design Services 10,499 10,487 11,285 11,255 2,231 Graphic Design Services 9,131 9,444 9,874 9,884 10,222 Fashion Design Services 9,131 9,444 9,874 9,884 10,222 Computer Systems Design	Museums - Historical Sites	4,223	3,897	3,875	4,172	4,295
Museums - Nature Parks 3,912 3,794 3,703 3,714 3,788 Museums - Other 326 301 300 322 331 Design services 278,605 209,622 216,205 228,270 232,252 Architectural Services, Historic Restoration 1,891 1,706 1,773 1,764 1,784 Landscape Architectural Services 6,124 5,849 5,874 5,688 5,991 All Other Architectural Services 10,949 10,887 11,285 1,176 1,178 1,668 5,991 Interior Design Services 10,949 10,887 1,1285 1,1921 1,229 Industrial Design Services 1,843 1,820 2,181 2,258 6,236 666 738 7,556 666 738 7,556 666 738 7,556 666 738 7,555 666 738 7,555 666 738 7,555 666 738 7,555 666 738 7,555 666 738 7,555 <	Museums - History					
Museums - Schere 2,087 1,925 1,915 2,062 2,123 Museums - Other 326 301 302 331 332 331 305 322 331,681 307,566 Advertisting 206,686 209,523 228,270 228,270 232,252 Architectural Services 6,124 5,849 5,874 5,688 5,991 1,764 1,787 1,787 1,764 1,787 1,787 1,841 1,706 1,773 1,764 1,787 1,787 1,843 3,872 5,868 5,991 1,948 1,048 1,252 1,131 1,252 1,218 1,152 1,151 1,225 1,218 1,152 1,151 1,225 1,231 1,248 1,252 1,151 1,225 1,218 1,252 1,275 1,248 1,249 1,248 1,259 1,248 1,249 1,248 1,249 1,248 1,249 1,248 1,249 1,248 1,249 1,248 1,249 1,248 1,249 1,248 1,249<		-	•	-		
Design services				,		
Design services		-	•	-		
Advertising						
Architectural Services, Historic Restoration Landscape Architectural Services All Other Architectural Services All Other Architectural Services 10,949 Industrial Design Services 10,949 Industrial Design Services 11,843 11,820 11,185 11,291 11,285 11,921 12,299 2,236 Graphic Design Services 12,843 11,820 12,811 12,258 2,236 Graphic Design Services 16,22 12,841 12,842 12,843 12,820 12,841 12,258 12,258 12,258 Computer Systems Design Photography And Photofinishing Services 14,478 14,330 14,428 14,499 15,156 All Other Design Services 14,478 14,330 14,428 14,499 15,156 All Other Design Services 12,7 113 12,8 14,643 15,055 All Other Design Services 12,7 113 12,8 14,643 15,055 All Other Design Services 12,7 113 12,8 14,643 15,055 All Other Design Services 19,805,7 14,897 14,113 12,8 14,643 15,055 14,979 14,988 14,937 15,056 15,056 16,057 15,059 16,057	<u> </u>	-		,	-	
Landscape Architectural Services	5	-	· · · · · · · · · · · · · · · · · · ·	-		
Interior Design Services 10,949 10,487 11,285 11,921 12,299 Industrial Design Services 1,843 1,820 2,181 2,258 2,236 Graphic Design Services 9,131 9,444 9,874 9,884 10,222 Fashion Design Services 662 592 666 738 745				,		
Industrial Design Services	All Other Architectural Services	22,821	20,605	21,426	21,318	21,592
Graphic Design Services 662 592 666 738 745 Computer Systems Design Services 662 592 666 738 745 Computer Systems Design 3,691 4,122 4,489 4,959 5,156 Photography And Photofinishing Services 1147 113 128 1442 14,643 11,050 14,122 113 128 1442 14,643 11,054 113 128 1442 14,643 11,050 14,00	<u> </u>	-		,		
Fashion Design Services 662 592 666 738 745 74		-	•	-		
Computer Systems Design 3,691 4,122 4,489 4,959 5,156		-		-		
Photography And Photofinishing Services	•					
All Other Design Services		-	-			
Fine Arts Education	- · · · ·	-		,		
Entertainment Originals	_					
Supporting Arts and Cultural Production 490,876 507,547 514,209 525,569 546,773 Art support services 57,836 51,966 50,648 50,683 51,966 80,668 50,683 51,496 80,661 80,683 51,496 84,793 84,796 8,493 8,756 8,493 8,493 3,357 3,361 3,408 Promoters Of Performing Arts 16,197 11,1470 11,704 11,704 12,465 13,187 3,361 3,408 Promoters Of Performing Arts 16,197 11,1470 11,704 12,465 13,187 2,468 8,82 Unions 1,020 1,004 1,062 1,097 1,165 Government 24,692 24,253 23,526 23,352 23,435 23,435 23,435 23,468 24,069 Books publishing - Education (K-12) 2,391 2,376 2,3526 23,485 24,678 24,678 24,678 24,678 24,678 24,678 24,669 Books Publishing - Education (K-12) 2,391 2,376 2,364 2,155 2,068	Education Services	98,057	95,039	92,250	90,533	89,612
Art support services	=				-	
Rental And Leasing 11,147 10,532 9,419 8,756 8,493 Agents/Managers For Artists 3,242 3,138 3,357 3,361 3,408 Promoters Of Performing Arts 16,197 11,470 11,704 12,465 13,187 Grant-Making And Giving Services 826 778 790 806 842 Unions 1,020 1,004 1,062 1,097 1,165 Government 24,692 24,253 23,526 23,435 23,634 Other Support Services 712 770 788 799 822 Books publishing - Education (K-12) 2,391 2,376 2,364 2,155 2,068 Books Publishing - Higher Education 1,434 1,413 1,362 1,264 1,174 Books Publishing - Foresional, Technical 4,137 3,844 3,737 3,816 3,715 Books Publishing - Professional, Technical 12,624 12,823 12,987 12,703 12,489 Books Publishing - Soliting - Children 3,5	• • •		,			•
Agents/Managers For Artists 3,242 3,138 3,357 3,361 3,408 Promoters Of Performing Arts 16,197 11,470 11,700 12,465 13,187 Grant-Making And Giving Services 826 778 790 806 842 Unions 1,020 1,004 1,062 1,097 1,165 Government 24,692 24,253 23,526 23,435 23,648 Other Support Services 712 770 788 799 822 Books Publishing - Education (K-12) 2,391 2,376 2,364 2,155 2,068 Books Publishing - General Reference 1,200 1,247 1,379 1,161 1,129 Books Publishing - Forfessional, Technical 4,137 3,844 3,737 3,816 3,715 Books Publishing - Children 3,588 3,643 3,746 3,701 3,658 Other publishing - Children 14,267 14,867 75,536 80,561 85,298 88,346 Publishing - Software 3		-	-			
Promoters Of Performing Arts 16,197 11,470 11,704 12,465 13,187 Grant-Making And Giving Services 826 778 790 806 842 Unions 1,020 1,004 1,062 1,097 1,165 Government 24,692 24,253 23,526 23,435 23,634 Other Support Services 712 770 788 799 822 Books publishing 25,374 25,298 25,487 24,678 24,669 Books Publishing - Education (K-12) 2,391 2,376 2,364 2,155 2,068 Books Publishing - General Reference 1,200 1,247 1,379 1,161 1,129 Books Publishing - Pofessional, Technical 4,137 3,844 3,737 3,816 3,715 Books Publishing - Adult Trade 12,624 12,823 12,987 12,703 12,489 Books Publishing - Cards, Calendars, And Other 14,267 75,536 80,561 85,298 88,346 Publishing - Software 35,80		-		,		
Grant-Making And Giving Services 826 778 790 806 842 Unions 1,020 1,004 1,062 1,097 1,165 Government 24,692 24,253 23,526 23,435 23,635 Other Support Services 712 770 788 799 822 Books publishing - Books Publishing - Education (K-12) 2,374 25,298 25,487 24,678 24,069 Books Publishing - Higher Education 1,434 1,413 1,362 1,264 1,174 Books Publishing - General Reference 1,200 1,247 1,379 1,161 1,129 Books Publishing - Professional, Technical 4,137 3,844 3,737 3,816 3,715 Books Publishing - Children 3,588 3,643 3,746 3,701 3,658 Other publishing - Cards, Calendars, And Other 14,297 14,535 80,561 85,298 88,366 Publishing - Newspapers And Periodicals 24,762 23,781 23,621 23,821 23,821 23,821 <t< td=""><td></td><td></td><td></td><td></td><td></td><td></td></t<>						
Unions 1,020 1,004 1,062 1,097 1,165 Government 24,692 24,253 23,526 23,435 23,634 Other Support Services 712 770 788 799 822 Books Publishing 25,374 25,298 25,487 24,678 24,069 Books Publishing - Education (K-12) 2,391 2,376 2,364 2,155 2,068 Books Publishing - General Reference 1,200 1,247 1,379 1,161 1,129 Books Publishing - Professional, Technical 4,137 3,844 3,737 3,816 3,715 Books Publishing - Children 3,588 3,643 3,746 3,701 3,658 Other publishing - Children 3,588 3,643 3,746 3,701 3,658 Other publishing - Cards, Calendars, And Other 14,297 14,535 14,536 14,542 14,956 Publishing - Newspapers And Periodicals 24,762 23,781 23,621 23,821 23,821 23,821 23,237	<u> </u>	-	•	-		
Other Support Services 712 770 788 799 822 Books publishing 25,374 25,298 25,487 24,678 24,069 Books Publishing - Education (K-12) 2,391 2,376 2,364 2,155 2,068 Books Publishing - Higher Education 1,434 1,413 1,362 1,264 1,174 Books Publishing - General Reference 1,200 1,247 1,379 1,161 1,129 Books Publishing - Forfessional, Technical 4,137 3,844 3,737 3,816 3,715 Books Publishing - Adult Trade 12,624 12,823 12,987 12,703 12,489 Books Publishing - Children 3,588 3,643 3,746 3,701 3,658 Other publishing - Cards, Calendars, And Other 14,297 14,535 14,536 14,542 14,956 Publishing - Software 35,809 37,298 42,539 47,104 50,447 Information services 225,187 238,222 244,981 253,019 267,002 B		1,020	1,004	1,062	1,097	1,165
Books publishing 25,374 25,298 25,487 24,678 24,069 Books Publishing - Education (K-12) 2,391 2,376 2,364 2,155 2,068 Books Publishing - Higher Education 1,434 1,413 1,362 1,264 1,174 Books Publishing - General Reference 1,200 1,247 1,379 1,161 1,129 Books Publishing - Professional, Technical 4,137 3,844 3,737 3,816 3,715 Books Publishing - Adult Trade 12,624 12,823 12,987 12,703 12,489 Books Publishing - Children 3,588 3,643 3,746 3,701 3,658 Other publishing - Cards, Calendars, And Other 14,297 14,535 14,536 14,542 14,989 Publishing - Newspapers And Periodicals 24,762 23,781 23,621 23,821 23,237 Publishing - Software 35,809 37,298 42,539 47,104 50,447 Information services 225,187 238,222 244,981 253,019 267,002	Government	24,692	24,253	23,526		23,634
Books Publishing - Education (K-12) 2,391 2,376 2,364 2,155 2,068 Books Publishing - Higher Education 1,434 1,413 1,362 1,264 1,174 Books Publishing - General Reference 1,200 1,247 1,379 1,161 1,129 Books Publishing - Professional, Technical 4,137 3,844 3,737 3,816 3,715 Books Publishing - Adult Trade 12,624 12,823 12,987 12,703 12,489 Books Publishing - Children 3,588 3,643 3,746 3,701 3,658 Other publishing - Cards, Calendars, And Other 14,297 14,535 14,536 14,542 14,956 Publishing - Software 35,809 37,298 42,539 47,104 50,447 Information services 225,187 238,222 244,981 253,019 267,002 Broadcasting 91,692 98,862 100,527 102,185 107,700 Sound Recording 20,776 21,446 22,932 25,259 26,875						
Books Publishing - Higher Education 1,434 1,413 1,362 1,264 1,174 Books Publishing - General Reference 1,200 1,247 1,379 1,161 1,129 Books Publishing - Professional, Technical 4,137 3,844 3,737 3,816 3,715 Books Publishing - Adult Trade 12,624 12,823 12,987 12,703 12,489 Books Publishing - Children 3,588 3,643 3,746 3,701 3,658 Other publishing - Cards, Calendars, And Other 14,297 14,535 14,536 14,542 14,956 Publishing - Newspapers And Periodicals 24,762 23,781 23,621 23,821 23,237 Publishing - Software 35,809 37,298 42,539 47,104 50,447 Information services 225,187 238,222 244,981 253,019 267,002 Broadcasting 91,692 98,862 100,527 102,185 107,700 Sound Recording 20,776 21,446 22,932 25,259 26,875 <t< td=""><td></td><td></td><td></td><td></td><td></td><td></td></t<>						
Books Publishing - General Reference 1,200 1,247 1,379 1,161 1,129 Books Publishing - Professional, Technical 4,137 3,844 3,737 3,816 3,715 Books Publishing - Adult Trade 12,624 12,823 12,987 12,703 12,489 Books Publishing - Children 3,588 3,643 3,746 3,701 3,658 Other publishing - Cards, Calendars, And Other 14,297 14,535 14,536 14,542 14,956 Publishing - Newspapers And Periodicals 24,762 23,781 23,621 23,821 23,237 Publishing - Software 35,809 37,298 42,539 47,104 50,447 Information services 225,187 238,222 244,981 253,019 267,002 Broadcasting 91,692 98,862 100,527 102,185 107,700 Sound Recording 20,776 21,446 22,932 25,259 26,875 Motion Pictures 14,026 14,118 13,902 14,655 15,029						
Books Publishing - Professional, Technical 4,137 3,844 3,737 3,816 3,715 Books Publishing - Adult Trade 12,624 12,823 12,987 12,703 12,489 Books Publishing - Children 3,588 3,643 3,746 3,701 3,658 Other publishing - Cards, Calendars, And Other 14,297 14,535 14,536 14,542 14,956 Publishing - Newspapers And Periodicals 24,762 23,781 23,621 23,821 23,237 Publishing - Software 35,809 37,298 42,539 47,104 50,447 Information services 225,187 238,222 244,981 253,019 267,002 Broadcasting 91,692 98,862 100,527 102,185 107,700 Sound Recording 20,776 21,446 22,932 25,259 26,875 Motion Pictures 14,026 14,118 13,902 14,655 15,029 Audio/Visual Production 70,098 74,586 75,683 76,236 79,602 Other In					· ·	
Books Publishing - Adult Trade 12,624 12,823 12,987 12,703 12,489 Books Publishing - Children 3,588 3,643 3,746 3,701 3,658 Other publishing 74,867 75,536 80,561 85,298 88,346 Publishing - Cards, Calendars, And Other 14,297 14,535 14,536 14,542 14,956 Publishing - Newspapers And Periodicals 24,762 23,781 23,621 23,821 23,237 Publishing - Software 35,809 37,298 42,539 47,104 50,447 Information services 225,187 238,222 244,981 253,019 267,002 Broadcasting 91,692 98,862 100,527 102,185 107,700 Sound Recording 20,776 21,446 22,932 25,259 26,875 Motion Pictures 14,026 14,118 13,902 14,655 15,029 Audio/Visual Production 70,098 74,586 75,683 76,236 79,602 Other Information Services	<u> </u>				-	
Books Publishing - Children 3,588 3,643 3,746 3,701 3,658 Other publishing 74,867 75,536 80,561 85,298 88,346 Publishing - Cards, Calendars, And Other 14,297 14,535 14,536 14,542 14,956 Publishing - Newspapers And Periodicals 24,762 23,781 23,621 23,821 23,237 Publishing - Software 35,809 37,298 42,539 47,104 50,447 Information services 225,187 238,222 244,981 253,019 267,002 Broadcasting 91,692 98,862 100,527 102,185 107,700 Sound Recording 20,776 21,446 22,932 25,259 26,875 Motion Pictures 14,026 14,118 13,902 14,655 15,029 Audio/Visual Production 70,098 74,586 75,683 76,236 79,602 Other Information Services 28,595 29,554 32,656 36,022 39,313 Manufactured goods 82,						
Publishing - Cards, Calendars, And Other 14,297 14,535 14,536 14,542 14,956 Publishing - Newspapers And Periodicals 24,762 23,781 23,621 23,821 23,237 Publishing - Software 35,809 37,298 42,539 47,104 50,447 Information services 225,187 238,222 244,981 253,019 267,002 Broadcasting 91,692 98,862 100,527 102,185 107,700 Sound Recording 20,776 21,446 22,932 25,259 26,875 Motion Pictures 14,026 14,118 13,902 14,655 15,029 Audio/Visual Production 70,098 74,586 75,683 76,236 79,602 Other Information Services 28,595 29,554 32,656 36,022 39,313 Manufactured goods 82,347 84,009 85,668 89,055 93,371 Jewelry And Silverware 39,356 40,325 39,398 41,383 43,798 Printed Goods 8,277 8,412 8,319 8,294 8,025 Musical		-				
Publishing - Newspapers And Periodicals 24,762 23,781 23,621 23,821 23,237 Publishing - Software 35,809 37,298 42,539 47,104 50,447 Information services 225,187 238,222 244,981 253,019 267,002 Broadcasting 91,692 98,862 100,527 102,185 107,700 Sound Recording 20,776 21,446 22,932 25,259 26,875 Motion Pictures 14,026 14,118 13,902 14,655 15,029 Audio/Visual Production 70,98 74,586 75,683 76,236 79,602 Other Information Services 28,595 29,554 32,656 36,022 39,313 Manufactured goods 82,347 84,009 85,668 89,055 93,371 Jewelry And Silverware 39,356 40,325 39,398 41,383 43,798 Printed Goods 8,277 8,412 8,319 8,294 8,025 Musical Instruments 4,659 4,815 5,071 5,072 4,952 Custom Architectural Woodwork And M		74,867	75,536	80,561	85,298	88,346
Publishing - Software 35,809 37,298 42,539 47,104 50,447 Information services 225,187 238,222 244,981 253,019 267,002 Broadcasting 91,692 98,862 100,527 102,185 107,700 Sound Recording 20,776 21,446 22,932 25,259 26,875 Motion Pictures 14,026 14,118 13,902 14,655 15,029 Audio/Visual Production 70,098 74,586 75,683 76,236 79,602 Other Information Services 28,595 29,554 32,656 36,022 39,313 Manufactured goods 82,347 84,009 85,668 89,055 93,371 Jewelry And Silverware 39,356 40,325 39,398 41,383 43,798 Printed Goods 8,277 8,412 8,319 8,294 8,025 Musical Instruments 4,659 4,815 5,071 5,072 4,952 Custom Architectural Woodwork And Metalwork 8,251 7,883 8,334 8,216 8,173 Camera And Motion Picture Equipment						
Information services 225,187 238,222 244,981 253,019 267,002 Broadcasting 91,692 98,862 100,527 102,185 107,700 Sound Recording 20,776 21,446 22,932 25,259 26,875 Motion Pictures 14,026 14,118 13,902 14,655 15,029 Audio/Visual Production 70,098 74,586 75,683 76,236 79,602 Other Information Services 28,595 29,554 32,656 36,022 39,313 Manufactured goods 82,347 84,009 85,668 89,055 93,371 Jewelry And Silverware 39,356 40,325 39,398 41,383 43,798 Printed Goods 8,277 8,412 8,319 8,294 8,025 Musical Instruments 4,659 4,815 5,071 5,072 4,952 Custom Architectural Woodwork And Metalwork 8,251 7,883 8,334 8,216 8,173 Camera And Motion Picture Equipment 3,091 3	9 1 1				-	
Broadcasting 91,692 98,862 100,527 102,185 107,700 Sound Recording 20,776 21,446 22,932 25,259 26,875 Motion Pictures 14,026 14,118 13,902 14,655 15,029 Audio/Visual Production 70,098 74,586 75,683 76,236 79,602 Other Information Services 28,595 29,554 32,656 36,022 39,313 Manufactured goods 82,347 84,009 85,668 89,055 93,371 Jewelry And Silverware 39,356 40,325 39,398 41,383 43,798 Printed Goods 8,277 8,412 8,319 8,294 8,025 Musical Instruments 4,659 4,815 5,071 5,072 4,952 Custom Architectural Woodwork And Metalwork 8,251 7,883 8,334 8,216 8,173 Camera And Motion Picture Equipment 3,091 3,446 3,679 3,420 3,214 Other Goods 18,713 18,517	<u> </u>					
Sound Recording 20,776 21,446 22,932 25,259 26,875 Motion Pictures 14,026 14,118 13,902 14,655 15,029 Audio/Visual Production 70,098 74,586 75,683 76,236 79,602 Other Information Services 28,595 29,554 32,656 36,022 39,313 Manufactured goods 82,347 84,009 85,668 89,055 93,371 Jewelry And Silverware 39,356 40,325 39,398 41,383 43,798 Printed Goods 8,277 8,412 8,319 8,294 8,025 Musical Instruments 4,659 4,815 5,071 5,072 4,952 Custom Architectural Woodwork And Metalwork 8,251 7,883 8,334 8,216 8,173 Camera And Motion Picture Equipment 3,091 3,446 3,679 3,420 3,214 Other Goods 18,713 18,517 19,562 20,446 22,582		-				,
Motion Pictures 14,026 14,118 13,902 14,655 15,029 Audio/Visual Production 70,098 74,586 75,683 76,236 79,602 Other Information Services 28,595 29,554 32,656 36,022 39,313 Manufactured goods 82,347 84,009 85,668 89,055 93,371 Jewelry And Silverware 39,356 40,325 39,398 41,383 43,798 Printed Goods 8,277 8,412 8,319 8,294 8,025 Musical Instruments 4,659 4,815 5,071 5,072 4,952 Custom Architectural Woodwork And Metalwork 8,251 7,883 8,334 8,216 8,173 Camera And Motion Picture Equipment 3,091 3,446 3,679 3,420 3,214 Other Goods 18,713 18,517 19,562 20,446 22,582	9	-				
Audio/Visual Production 70,098 74,586 75,683 76,236 79,602 Other Information Services 28,595 29,554 32,656 36,022 39,313 Manufactured goods 82,347 84,009 85,668 89,055 93,371 Jewelry And Silverware 39,356 40,325 39,398 41,383 43,798 Printed Goods 8,277 8,412 8,319 8,294 8,025 Musical Instruments 4,659 4,815 5,071 5,072 4,952 Custom Architectural Woodwork And Metalwork 8,251 7,883 8,334 8,216 8,173 Camera And Motion Picture Equipment 3,091 3,446 3,679 3,420 3,214 Other Goods 18,713 18,517 19,562 20,446 22,582	<u> </u>				-	
Manufactured goods 82,347 84,009 85,668 89,055 93,371 Jewelry And Silverware 39,356 40,325 39,398 41,383 43,798 Printed Goods 8,277 8,412 8,319 8,294 8,025 Musical Instruments 4,659 4,815 5,071 5,072 4,952 Custom Architectural Woodwork And Metalwork 8,251 7,883 8,334 8,216 8,173 Camera And Motion Picture Equipment 3,091 3,446 3,679 3,420 3,214 Other Goods 18,713 18,517 19,562 20,446 22,582						
Jewelry And Silverware 39,356 40,325 39,398 41,383 43,798 Printed Goods 8,277 8,412 8,319 8,294 8,025 Musical Instruments 4,659 4,815 5,071 5,072 4,952 Custom Architectural Woodwork And Metalwork 8,251 7,883 8,334 8,216 8,173 Camera And Motion Picture Equipment 3,091 3,446 3,679 3,420 3,214 Other Goods 18,713 18,517 19,562 20,446 22,582	Other Information Services	28,595	29,554	32,656	36,022	39,313
Printed Goods 8,277 8,412 8,319 8,294 8,025 Musical Instruments 4,659 4,815 5,071 5,072 4,952 Custom Architectural Woodwork And Metalwork 8,251 7,883 8,334 8,216 8,173 Camera And Motion Picture Equipment 3,091 3,446 3,679 3,420 3,214 Other Goods 18,713 18,517 19,562 20,446 22,582		82,347	84,009	85,668	89,055	
Musical Instruments 4,659 4,815 5,071 5,072 4,952 Custom Architectural Woodwork And Metalwork 8,251 7,883 8,334 8,216 8,173 Camera And Motion Picture Equipment 3,091 3,446 3,679 3,420 3,214 Other Goods 18,713 18,517 19,562 20,446 22,582	·				-	
Custom Architectural Woodwork And Metalwork 8,251 7,883 8,334 8,216 8,173 Camera And Motion Picture Equipment 3,091 3,446 3,679 3,420 3,214 Other Goods 18,713 18,517 19,562 20,446 22,582						
Camera And Motion Picture Equipment 3,091 3,446 3,679 3,420 3,214 Other Goods 18,713 18,517 19,562 20,446 22,582						
Other Goods 18,713 18,517 19,562 20,446 22,582						
15), 15						
65,607 36,600 6,1,306 60,7,11 70,407		25,264	32,286	25,302	20,933	20,489

Table 6. Employment by Arts and Cultural Production Industry

[Thousands]

Industry	2009	2010	2011	2012	2013
Total	4,813.0	4,676.3	4,654.8	4,653.4	4,740.7
Core Arts and Cultural Production	973.6	930.0	943.9	959.9	985.1
Performing Arts	234.6	229.1	233.7	237.3	247.9
Performing Arts Companies	102.8	100.8	101.0	101.0	102.3
Promoters of performing arts and similar events	75.8	73.3	75.6	77.2	84.5
Agents/Managers For Artists	20.6	20.6	21.4	22.1	22.8
Independent Artists, Writers, And Performers	35.4	34.5	35.8	37.0	38.2
Museums	117.2	115.5	117.9	121.9	126.2
Design services	491.7	456.6	460.1	463.3	471.1
Advertising	129.2	124.2	129.3	134.3	137.3
Architectural Services	117.6	104.1	102.4	102.9	104.6
Landscape Architectural Services	24.7	22.2	21.4	21.5	21.5
Interior Design Services	20.7	18.4	18.5	19.3	20.4
Industrial Design Services	24.1	23.8	24.8	24.6	27.7
Graphic Design Services	64.6	60.9	61.6	61.5	61.7
Computer Systems Design	15.6	16.2	17.3	18.3	19.2
Photography and Photofinishing Services	92.7	84.9	82.7	78.7	76.1
All Other Design Services	2.4	1.9	2.0	2.1	2.4
Fine Arts Education	37.2	38.9	40.8	43.3	46.5
Education Services	92.8	89.9	91.4	94.2	93.4
Supporting Arts and Cultural Production	3,633.4	3,561.0	3,528.4	3,511.0	3,575.1
Art support services	1,273.2	1,229.1	1,203.7	1,176.9	1,193.2
Rental and Leasing	67.9	54.2	44.5	42.5	40.0
Grant-Making And Giving Services	4.8	4.4	4.5	4.6	5.7
Unions	19.1	16.8	18.7	16.7	23.2
Government	1,177.7	1,150.1	1,132.4	1,109.4	1,120.8
Other Support Services	3.7	3.5	3.5	3.6	3.6
Information services	1,172.4	1,155.6	1,150.1	1,166.0	1,174.5
Publishing	367.4	348.4	342.9	341.5	329.4
Motion Pictures	348.1	356.8	358.1	365.2	372.1
Sound Recording	13.5	12.9	13.0	12.7	12.6
Broadcasting	405.0	397.2	392.9	398.9	409.8
Other Information Services	38.5	40.4	43.3	47.7	50.7
Manufacturing	205.3	190.5	187.4	183.2	182.0
Jewelry and Silverware Manufacturing	27.5	26.6	26.5	26.4	26.5
Printed Goods Manufacturing	116.2	106.2	102.6	99.5	96.8
Musical Instruments Manufacturing	8.4	7.9	8.0	8.0	8.1
Custom Architectural Woodwork and Metalwork	30.9	28.6	29.5	29.8	30.7
Camera and Motion Picture Equipment Manufac	2.0	1.9	2.1	2.0	1.8
Other Goods Manufacturing	20.2	19.3	18.7	17.4	18.0
Construction	102.5	124.4	104.3	89.6	95.7
Wholesale and Transportation Industries	172.2	175.6	182.8	188.9	198.4
Retail Industries	707.9	685.7	700.1	706.4	731.2
All Other Industries ¹	206.1	185.3	182.5	182.5	180.5

^{1.} Consists of the industries with secondary production that is designated as artistic and cultural.